

BB Biotech

A recovering sector with a healthy prognosis

BB Biotech (BION) offers investors exposure to the innovative, rapidly expanding biotech sector. It is the largest biotech investor among its investment company peers, focused on high-quality biotech assets that target substantial market opportunities. BION's performance has picked up in recent months, supported by an improvement in the market environment. Its managers are optimistic about the outlook as declines in interest rates, whenever they eventuate, begin to boost investor sentiment towards the sector, especially the mid- and small-cap companies that BION favours. The fund's managers also expect ongoing progress by portfolio holdings, as several reach key milestones over the coming months. Unlike most of its peers, BION pays an attractive 5% dividend, calculated on average share price over December each year.

BION's performance relative to the Nasdaq Biotech Index (CHF) over 10 years



Source: LSEG, Edison Investment Research. Note: Total returns in Swiss francs.

The analyst's view

- The biotech industry ranks among the most attractive of all fast-growing sectors, with an estimated annual growth rate of more than 10%. According to BION's managers, sector revenues are forecast to reach around \$290bn this year and they expect demographic trends and lifestyle changes to sustain this growth momentum in the longer term, to the extent that by 2026, more than half of the 100 bestselling drugs, and almost 40% of total global drug sales, will come from biotech labs.
- BION is the largest fund among its peer group (see Exhibit 4) operating in this space and offers investors a rare chance to access exposure to the investment opportunities created by leading technologies and innovative drugs.
- BION's long-term track record of outright gains and outperformance of its benchmark, and most of its peers, is likely to appeal to investors seeking exposure to this sector (see below for details).
- As most biotech companies do not pay substantial dividends, preferring to invest cash flows in further growth, BION's 5% dividend policy may be welcomed by investors seeking regular income.
- BION's shares are currently trading at a small discount to NAV. With performance improving and the sector outlook brightening, this may represent an opportunity for investors to acquire BION shares in this vibrant industry at an especially attractive level.

Investment companies Biotechnology equities

20 May 2024

Price CHF41.50

Market cap CHF2,299.1m

AUM** CHF2.379.4m

NAV* CHF42.95
Discount to NAV 3.4%

*Including income. At 30 April 2024.

5.0% Ordinary shares in issue 55.4m Code/ISIN BION/CH0038389992 Primary exchange SIX AIC sector N/A 52-week high/low CHF60.70 CHF38.96 NAV* high/low CHF56.00 CHF36.00 *Including income

Gearing (at 31 March 2024) 14.1%

Fund objective

BB Biotech, a Switzerland-based investment company, targets long-term capital growth from biotechnology companies developing and marketing innovative drugs. At least 90% of the portfolio is held in listed companies, primarily those that already have products on the market or promising drug candidates in advanced stages of development. BION is benchmarked against the Nasdaq Biotech Index (in CHF) but is managed on a bottom-up basis, with a focused c 20–35 stock portfolio.

Bull points

- BION offers rare access to the innovative, highgrowth biotech sector, with potential for high long-term returns, supported by demographic trends and lifestyle changes.
- Thirty years' experience in the sector, with proven expertise in backing innovative companies, such as Moderna (bought pre-IPO).
- Unique use of AI and big data to support the investment decision-making process.

Bear points

- Biotech stocks can be volatile, as the development process for new drugs and therapies is very uncertain and some will fail or otherwise disappoint expectations.
- Gearing increases exposure to downside risks.
- BION invests in foreign currencies, which brings a corresponding degree of currency risk versus the reference currency.

Analyst

Joanne Collins +44 (0)20 3077 5700

investmenttrusts@edisongroup.com

Edison profile page

BB Biotech is a research client of Edison Investment Research Limited



BION: Accessing an exciting growth sector

A good start to 2024

After a couple of challenging years, the biotech sector started 2024 on a positive note. Biotech is a growth sector, and as such it was hurt over the past couple of years by the aggressive interest rate policies implemented by the US Federal Reserve and other central banks, as they tried to quash persistent inflation. The rapid rise in rates was particularly detrimental to mid- and small-cap biotech companies, which together comprise more than 80% of BION's portfolio.

However, as inflation peaked in H223, investors at the time expected that central banks would begin easing monetary policy in H124. Global equity markets strengthened accordingly and investor sentiment regarding the biotech sector improved markedly at the end of 2023. Biotech stocks have rallied, and the tone remains positive, even though expectations about the pace of monetary easing were wound back in Q124, as US inflation proved more sticky than previously anticipated. This rally was given impetus by solid earnings announcements and the sustained momentum of companies' focus on obesity drugs. Capital market conditions for biotech have also improved, with funding activity on the rise, although the sector has seen few IPOs so far this year.

BB Biotech has done well in this supportive environment, thanks to positive developments in several of BION's holdings this year, and the depreciation in the Swiss franc (see details in the Performance section below). Over the six months ended 30 April 2024, it returned 21.5% (in CHF terms), comfortably ahead of the return of 14.0% for its benchmark, the Nasdaq Biotech Index (NBI). The company has also outperformed over the one-year period. While the weakness in growth stocks and rising rates has adversely affected relative returns over three years, longer-term performance remains robust in absolute and relative terms. In the 10 years to end-April 2024, BION made an average annual return of 8.0% (in CHF terms), compared to the benchmark return of 6.7%. The company has also outpaced the average return of selected peers, as illustrated in Exhibit 4.

Outlook favourable, with lots to look forward to

BION's managers are very positive about the outlook for their portfolio. They believe that the financial strength and resilience of the companies they hold are 'exceptional' and 'clearly better' than before the COVID-19 pandemic. At the end of Q124, more than 80% of portfolio holdings, mostly mid-cap companies, were either profitable or financed to reach profitability, making good progress and offering a 'highly attractive risk/return profile', according to the managers. The remaining holdings are earlier- and mid-stage pipeline companies requiring additional financing in coming years.

During 2023, BION's managers stopped making new investments and have earmarked available funds for existing portfolio holdings, to give them more working capital to invest in their growth potential. As a result, BION's lead portfolio manager, Dr Daniel Koller, believes the portfolio has never been more solidly financed and the company is now ready to enter a new cycle of investments, to add and build out fresh positions. The team has added three new names to the portfolio over the past six months (see details below in the Portfolio allocation section). Likely areas of further new investment include obesity treatments, immunology, targeted oncology products and neuropsychiatry, where diagnoses of depression and anxiety are increasing.

The BION team expects the market environment to remain supportive. Developments on the interest rate front will remain the key influence on biotech investments and given that mid- and small-cap companies were worst hit by rising rates, the managers' expectations that declining rates will drive further recovery and outperformance of this area of the market seem reasonable.



They also foresee other fundamental factors likely to provide a further boost to investor sentiment, including important clinical trial results, M&A and potentially IPO activity, licensing deals and product launches. Indeed, the sector is eagerly anticipating several major milestones that Koller predicts will be 'really transformative', and more significant for the sector than developments in recent years. Foremost among these is an update on Alnylam Pharmaceuticals' late-stage clinical trial of vutrisiran in patients with TTR cardiomyopathy, expected in the summer. Alnylam is one of BION's largest holdings. Vutrisiran is already approved for smaller sectors of the market and positive news would represent a multi-million-dollar opportunity for Alnylam, as it could potentially give the company access to more common diseases and thus to a larger patient population, in addition to the market for extremely rare diseases. Favourable results should also benefit the broader sector in Koller's view, notably Ionis Pharmaceuticals, BION's largest position, which has a similar technology and commercial path and is targeting a broader spectrum of diseases in the coming years.

Other forthcoming key milestones for BION portfolio holdings include:

- Agios Pharmaceuticals' ENERGIZE-T Phase III results for the treatment of alpha- and betathalassemia patients
- Moderna's RSV vaccine mRNA-1345, which is expected to receive approval during Q224, in time for the autumn flu vaccination season;
- Alnylam's HELIOS-B update, which will also impact lonis;
- Immunocore's update on the PRAME programme; and
- Annexon's Phase III Guillain-Barré Syndrome data publication.

Taking a slightly longer-term view, mid- and small-cap biotech companies are also likely to see increasing interest from large pharmaceutical companies, which the team believes will play a crucial role in driving growth in the sector and hence delivering value to investors. These big pharma companies are cash rich (according to a recent study by EY) and facing a so-called 'patent cliff' as numerous patented products are due to lose their licence protection by 2028, allowing them to be replicated and sold at much cheaper prices by competitors. This will result in sharp declines in revenues for the pharmaceutical companies over the next few years, which they need to replace with new patented products. Big pharma companies are thus in the market to make strategic acquisitions of smaller companies to expand their drug pipelines and access innovative technologies. BION's managers expect the focus of these efforts will be on treatments for obesity, autoimmune disorders and cancer. In their view, almost all BION's portfolio holdings are potential acquisition targets, however, they are not in any discussions at this point.

The managers' confidence in the outlook is manifest in the current level of portfolio gearing, which stood at 14.1% at end-Q124. This is at the high end of the company's defined range.

In terms of potential risks to this generally positive outlook, the pharmaceutical sector may experience some volatility this year related to the first decisions on drug pricing under President Joe Biden's Inflation Reduction Act. This legislation includes initiatives aimed at reducing the cost of drugs used by people in the US government's Medicare scheme. These measures are scheduled to take effect in 2026 and it is estimated they will save the US government \$237bn over the following 10 years, so drug manufacturers and investors in the sector will be watching these decisions closely. However, any such rulings will not have a direct impact on any of BION's portfolio holdings.

Investment process enhanced by Al

BION's search for new investment opportunities is supported by the work of its team of three data scientists, who all have experience working for large pharmaceutical companies. The team is focused on using AI and big data to enhance BION's investment process. To this end, the team has developed proprietary analytical systems to synthesise a broad range of data published by pharmaceutical companies and other sources, to monitor and analyse the global medical landscape



and industry trends across the 8,000 or so companies developing new drugs. Patient-centred intelligence is a key input into their work. For example, anonymised US health insurance company data going back eight years provide detailed medical profiles of 30 million people, amounting to 10% of the US population, a vast database that can be interrogated in myriad ways to assess treatment efficacies and patient journeys.

The team's work helps characterise the complex and rapidly evolving biotech sector, giving BION's managers greater insight into their investment universe. The team is forward looking, aiming to identify new investment opportunities and help the managers better assess risks associated with existing positions. Their work also provides the managers with independent second opinions on the results published by biotech companies, and information that feeds into company valuation estimates. The team continues to develop its system capabilities to further enhance the quality of its inputs into BION's investment process.

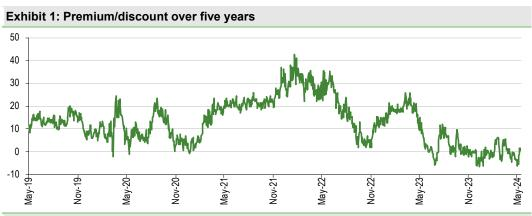
BION's managers believe the team's work is unique among its European competitors, and among the global leaders in the field, giving BION a valuable competitive advantage over its peers.

Dividend payments well ahead of competitors

As well as providing exposure to a rapidly growing, innovative sector, BION pays a dividend equivalent to 5% of the average share price during December each year. A dividend of CHF2.00 per share was paid with respect to the year ended 31 December 2023 (2022: CHF2.85 per share, 2021: CHF3.85 per share). This payment was made in March 2024.

Although the dividend has declined in the past two years, it still compares favourably with BION's peers in the biotech and healthcare sectors, as all other investment companies in this group pay no, or very low, dividends. This is the case because many biotech companies are at a relatively early stage of development and thus prefer to reinvest cash to fund future growth. However, BION's directors recognise shareholders' appetite for income and BION has accordingly adopted a different approach to that of its peers. This high distribution policy, which was introduced in 2013, appears to be appreciated by shareholders – it is arguably one of the factors underlying the share price move from discount to premium over the past seven years. However, it is important for shareholders to be aware that the company's dividend payments may in part represent a return of their capital.

Small discount offers a rare buying opportunity



Source: LSEG, Bloomberg, Edison Investment Research

For the last seven years or so, BION's shares have traded at an average premium of around 10%, arguably underpinned by strong investor interest in the biotech sector, buying by passive investors following index inclusion and BION's high distribution policy (discussed above). BION reached a record-high premium to NAV of c 40% in January 2022, but the share price subsequently dipped



briefly into discount territory in 2023. It has since fluctuated relatively close to parity with the NAV and is currently trading at a small discount (Exhibit 1).

The narrowing trend in BION's premium over the past couple of years should not be perceived as a reflection of BION individually. On the contrary, most investment companies have seen their premiums narrow or discounts widen, for broader reasons that we discussed in our last <u>note</u>. However, with BION's shares now trading well below their longer-term average premium, performance improving, and the sector set to benefit as and when interest rates eventually fall, investors may see an opportunity to gain or add exposure to the company, and this rapidly growing sector, at a relatively attractive level.

Performance

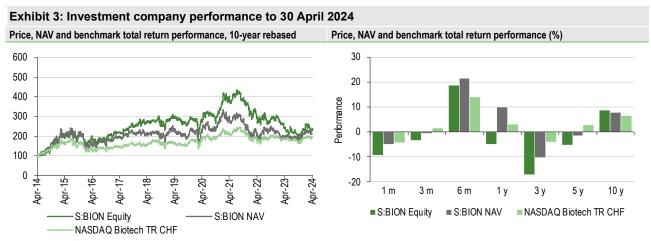
Exhibit 2: Five-year discrete performance data									
12 months ending	Share price (%)	NAV (%)	Nasdaq Biotech CHF (%)	MSCI World Health Care CHF (%)	CBOE UK All Cos CHF (%)	MSCI World CHF (%)			
30/04/20	(7.9)	(5.7)	11.2	10.1	(24.1)	(8.6)			
30/04/21	45.9	34.9	18.5	14.1	30.0	38.0			
30/04/22	(26.8)	(31.5)	(17.1)	12.9	5.3	3.1			
30/04/23	(18.4)	(3.6)	2.9	(3.7)	(1.8)	(4.9)			
30/04/24	(5.0)	10.0	3.3	8.9	10.2	22.6			

Source: LSEG, Bloomberg. Note: All % on a total return basis in Swiss francs.

Recent returns supported by positive news in several holdings

BION's good performance over the past six months has been supported by a number of factors, including the success of mid-stage trials and proof-of-concept studies for several portfolio holdings, although the outcomes of late-stage trials were varied. The Phase II trial results for Vertex's VX-548 for treating painful diabetic peripheral neuropathy supported Vertex's stock price in December 2023, while Arvinas revealed positive results for vepdegestrant, its breast cancer treatment, which encouraged the company to broaden its development profile for this drug. The company also raised funds via a US\$350m private placement, in which BION participated. Arvinas' stock price tripled in value in a few weeks in late 2023, but it has since given back some of these gains. In January 2024, Black Diamond confirmed important clinical milestones for its treatment for lung cancer, and the stock has since doubled in value. The company has sufficient cash and investments to fund milestone achievements and operations until mid-2025. In mid-April, Intra-Cellular Therapies' Phase III trial for Caplyta for patients with major depression fuelled a recovery in the share price.

MacroGenics has also been performing well, perhaps due to anticipation about its forthcoming Phase II update on its prostate cancer treatment.



Source: LSEG, Bloomberg, Edison Investment Research. Note: Three-, five- and 10-year performance figures annualised.



Regulatory decisions have also bolstered returns. In December 2023, Crispr Therapeutics received approval from US regulators to market Casgevy, a ground-breaking gene editing therapy for treating severe genetic diseases. This is a personalised gene therapy jointly developed with Vertex. Administration is still complex, and the treatment is very expensive, but the therapy's one-time administration is transformative, significantly reducing long-term treatment costs. The European Commission (EC) granted similar approval in February this year. Elsewhere, Ionis received FDA approval for Wainua, a treatment for polyneuropathy of hereditary transthyretin-mediated amyloidosis, while the EC approved Argenx's treatment for general myasthenia gravis.

Peer group comparison

BION is not included in the AIC's Biotechnology & Healthcare sector as its primary listing is in Switzerland, but in Exhibits 4 and 5 we present it and another Swiss company, HBM Healthcare Investments (HBMN), alongside members of the AIC peer group, to provide a relevant comparison. The tables include four funds (BION, Biotech Growth Trust, International Biotechnology Trust and the relatively recently launched RTW Biotech Opportunities) that focus primarily on biotech stocks, and four funds (BB Healthcare, HBMN, Polar Capital Global Healthcare and Worldwide Healthcare Trust) that focus on healthcare more broadly and generally include some biotech stocks alongside stocks from other sectors. Syncona is a venture capital/growth capital investor focused on backing and building early-stage companies, mainly in the biotech space.

Exhibit 4: Selected peer group at 17 May 2024 (in CHF terms)*										
% unless stated	Market cap £m	NAV TR 1 year	NAV TR 3 year	NAV TR 5 year	NAV TR 10 year	Price TR 1 year	Price TR 3 year	Price TR 5 year	Price TR 10 year	Prem/(Dis (cum fair %
BB Biotech	2,335.1	10.1	(27.0)	(1.6)	138.4	(5.0)	(43.3)	(20.4)	129.5	(3.4)
BB Healthcare	774.7	(4.6)	(22.4)	12.5	-	(2.6)	(28.2)	3.3	-	(3.6)
Biotech Growth	389.0	20.7	(34.4)	19.9	70.9	24.4	(40.1)	19.2	66.0	(7.4)
HBM Healthcare Investments	1,327.4	(4.1)	(15.6)	39.8	211.1	(6.6)	(36.7)	33.3	288.3	(16.8)
International Biotechnology	275.4	5.8	(5.8)	18.3	117.8	(0.7)	(14.1)	3.9	138.5	(9.5)
Polar Capital Glb Healthcare	501.1	13.2	22.3	55.9	115.5	12.6	28.1	58.1	106.5	(6.5)
RTW Biotech Opportunities	457.8	18.9	3.2	-	-	11.6	(38.0)	-	-	(32.6)
Syncona	893.9	0.3	(11.8)	(24.2)	42.1	(16.4)	(52.0)	(57.1)	(11.2)	(36.0)
Worldwide Healthcare	2,130.0	9.7	(7.2)	32.3	144.7	10.2	(15.9)	19.3	127.1	(10.0)
Simple average (nine funds)	843.7	7.5	(9.0)	22.1	117.0	4.1	(24.6)	11.4	119.2	(15.6)
BION rank in peer group	1	4	8	7	3	7	8	7	3	1

Source: Morningstar, Bloomberg, Edison Investment Research. Note: *Performance at 30 April 2024 based on ex-par NAV. TR, total return. Net gearing is total assets less cash and equivalents as a percentage of net assets.

Exhibit 5: Selected peer group at 17 May 2024 (in CHF terms)*								
% unless stated	Ongoing charge	Perf fee	Net gearing	Dividend yield	No of holdings	Average daily volume *		
BB Biotech	1.10	No	114	5.0	29	3,601		
BB Healthcare	1.01	No	100	0.0	28	1,908		
Biotech Growth	1.08	Yes	109	0.0	65	823		
HBM Healthcare Investments	1.03	Yes	103	0.0	208	923		
International Biotechnology	1.44	Yes	109	0.0	87	359		
Polar Capital Glb Healthcare	0.94	Yes	107	0.6	41	N/A		
RTW Biotech Opportunities	1.97	Yes	99	0.0	49	515		
Syncona	0.92	No	100	0.0	19	994		
Worldwide Healthcare	0.83	Yes	101	0.8	55	4,940		
Simple average (nine funds)	1.20		103.5	0.2	69.0	1,758		
BION rank in peer group	7		1	1	7	2		

Source: Morningstar, LSEG, Edison Investment Research. Note: *Average daily volume in CHF000 over last twelve months

BION is the largest fund in this grouping. Like BION, most members of the group have made outright gains over the past year and sentiment within the broader sector has improved. BION's recent performance has lagged due to its mid- and small-cap bias, as these sectors have underperformed the market, but its long-term performance remains strong – BION ranks third



among its peers and has outperformed the average over 10 years on both an NAV and share price total return basis. One key differentiator for BION is that it is the only company among its peers to pay a substantial dividend, which is set at 5% of the average share price over December each year. The company's ongoing charge is below the average of its peers and, unlike most of its peers, it is not subject to a performance fee. BION is currently trading at the narrowest discount among its peers and it has the highest level of gearing among this cohort.

Portfolio allocation

BION is differentiated from its NBI benchmark by its concentrated portfolio of c 30 stocks. At end-March 2024, the company's top 10 holdings comprised c 73% of its NAV (Exhibit 5). The company also differs from the NBI by being able to hold up to 10% of its assets in private equity, although at present it only holds a small position in one unlisted company, Rivus Pharmaceuticals.

During the past six months the team has added three new names to the portfolio:

- Biohaven works in the fields of neurology and neuropsychiatry. Among the company's various clinical assets, the managers view its MoDE drug platform and BHV-7000, a Kv7 modulator for treatment of epilepsy, as 'transformational', with scope to become the best in class. BHV-7000 has a better safety profile than alternatives and is in Phase II/III development. Biohaven launched on the Nasdaq in October 2023 and its shares have since performed well. The company raised \$200m cash in H223 and a further \$265m in April 2024, and it has the potential to develop multiple products from its platform.
- Immunocore is an immune oncology company focused on transforming the body's natural immune response to solid tumours through a T-cell receptor (TCR) bispecific platform, which allows the patient's own T cells to recognise and kill cancerous cells. The company is a pioneer in the TCR field. Its sales are already strong at \$250m, up from \$174m in 2022, and it is testing its therapy for wider use, with more products likely in future. Immunocore has added to performance since acquisition.
- Annexon is a clinical-stage company focused on developing therapeutic candidates to tackle severe autoimmune disorders.

BION's managers have also added to existing positions including Arvinas, Celldex Therapeutics, Sage Therapeutics, Generation BIO and Beam Therapies and the company participated in capital raises for Celldex and Esperion Therapeutics.

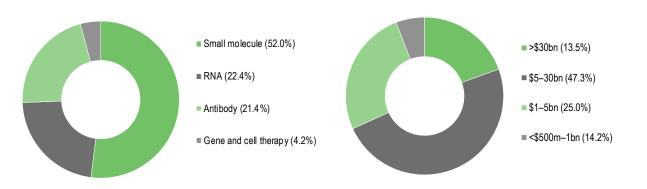
These transactions were funded by the Q4 sale of Mersana Therpaeutics, whose investment case had deteriorated, and profit-taking to trim positions in successful long-term investments in Vertex, lonis Pharmaceuticals, Argenx, Intra-Cellular, Moderna, Neurocrine Biosciences, and Crispr Therapeutics.

			Portfolio		
Company	Country	Main clinical focus	30 April 2024	31 September 2023*	Change (pp)
Ionis Pharmaceuticals	US	Genetic diseases	11.4	13.3	(1.9)
Argenx (ADR)	Netherlands	Orphan diseases	9.7	11.7	(2.0)
Neurocrine Biosciences	US	Neurological diseases/women's health	9.0	8.5	0.5
Vertex Pharmaceuticals	US	Orphan diseases	7.7	10.4	(2.7)
Intra-Cellular Therapies	US	Neurological diseases	6.2	6.9	(0.7)
Moderna Therapeutics	US	mRNA platform	5.8	6.2	(0.4)
Revolution Medicines	US	Oncology	5.2	4.4	0.8
Macrogenics	US	Oncology	4.7	N/A	N/A
Alnylam Pharmaceuticals	US	Genetic diseases	4.3	5.8	(1.5)
Incyte	US	Oncology	3.9	5.7	(1.8)
Top 10 (% of holdings)		••	67.9	78.0	(10.1)



Exhibit 7: Portfolio breakdown by technology

Exhibit 8: Portfolio breakdown by market cap



Source: BB Biotech, at 30 April 2024 Source: BB Biotech, at 31 March 2024

These portfolio changes have not had a dramatic impact on portfolio structure. The company still has relatively large, core holdings in around eight companies (Exhibit 6), with diversification provided by a number of smaller positions. At the end of Q124, the portfolio comprised 29 holdings, up from 27 at end-December 2023. BION's top 10 holdings are largely unchanged over the six months since our last note, a strong indicator of the managers' high conviction in the portfolio's key positions.

As shown in Exhibit 7, BION's portfolio exposure by technology is still led by the small molecule category, followed by RNA, antibody and gene and cell therapy. There has been some change to the portfolio in terms of investments by market capitalisation. Mid-cap stocks (\$5–30bn) still dominate the portfolio, comprising 47.3%, however this allocation is down from 54.0% in September 2023. Smaller-cap stocks (up to \$5bn) have been the main beneficiary of this reallocation. They now comprise 39.2% of the portfolio, up from 29% in September last year. Large-cap stocks (>\$30bn) make up the remaining 13.5%, down from 17.0% (Exhibit 8).

Investment process: Backing biotech innovation

BION's lead portfolio manager, Daniel Koller, heads a team including six other investment professionals – based in New York and Zurich – with a variety of scientific and medical specialities, along with three data scientists. Koller is the joint longest-serving member of the management team, having been involved with the fund since 2004. The scientific backgrounds of the managers are fundamental to their understanding of the clinical landscape, and they keep their knowledge up to date by virtual or in-person meetings with clinicians and biotech company executives, monitoring medical journals and attending industry conferences. The managers are supported in their work by a three-strong team of data scientists, whose work is discussed above.

The universe of established and developing biotech companies globally, from which BION's managers construct the portfolio, has grown to more than 1,000 stocks, so a variety of filters are employed to arrive at the final concentrated portfolio of c 30–35 companies. The team begins by focusing on clinical areas where advances in science and technology coexist with strong market potential, looking at factors such as indication and mechanism of action. This brings the opportunity set down to c 300–400 companies, which is further refined to a 'long list' of c 100 stocks by applying a variety of quantitative and qualitative screens. These candidate stocks are modelled and analysed by the investment team, assessing factors such as innovation, quality of company management, intellectual property (the team prefers wholly owned assets), potential commerciality and company financials. The team also conducts an extensive dialogue with the management of target companies to assess the quality of the target's management team. This dialogue is maintained after investment.



The team concentrates its efforts on identifying truly novel products, which, while they may initially come with a high price tag, essentially reduce healthcare costs over the long term because of their greater efficiency or better safety profile. While the clinical side is the main driver of investment decisions, companies considered for inclusion in the portfolio should also have the potential to achieve above-average sales and profit growth.

The investment team produces an investment proposal for each potential holding that passes through the due diligence process, which is then presented to BION's executive board. The proposal includes a financial model, clinical data, recommendations on purchase price and position size (new positions tend to come into the portfolio at 0.5–4.0% of NAV) and estimates of potential upside and downside. The executive board signs off on all new positions, complete exits and major changes in weightings.

While the investment universe is global, BION has a bias towards the US, as this is where the majority of the world's biotech companies are based. The portfolio tends to focus away from the large-cap 'evergreen' stocks that dominate the Nasdaq Biotechnology Index, preferring mid-cap companies that have greater growth potential but are not necessarily higher risk, as many already have products on the market and may be less exposed to the expiry of patents.

The team actively manages the fund, trimming positions to lock in gains and keep them from becoming too large, and topping up underperforming holdings. Complete exits may occur where a stock has reached its valuation target, or if poor clinical data or regulatory outcomes call the original investment thesis into question.

Environmental, social and governance issues

BB Biotech has a business-driven approach to sustainability. It has a more than 30-year history of acting as an engaged and responsible investment company, focused on delivering long-term value to investors and society as a whole. The company has strict exclusion criteria related to activities that violate universal norms regarding the environment, human rights and good corporate governance practices, and ESG factors are integrated into the fundamental analysis of every company. ESG ratings compiled by MSCI ESG Research, a global leading ESG research provider, are referenced in this process. The managers also strive to have an active and constructive dialogue with the management and other stakeholders of portfolio companies regarding ESG considerations.

BION has a sustainability and governance committee and at its behest BION continues to evolve its ESG processes, gradually introducing new and meaningful ESG initiatives. Most recently the team has implemented new policies regarding diversity, human rights, data privacy, political involvement, responsible marketing, anti-bribery and corruption, tax, health and safety and anti-money laundering.

BION's manager, Bellevue Asset Management is a signatory of the UN Principles for Responsible Investment. In 2023 BB Biotech was selected by the Swiss Stock Exchange to be included in the SPI ESG Index. The index measures the development of Swiss equities based on an ESG rating metric provided by ratings agency Inrate. BION strives to keep all board members updated on recent developments regarding ESG and to this end Deloitte conducted an ESG training session at BION's November 2023 board meeting.

Fund profile: Focused portfolio with high conviction

Launched in 1993, BION is one of the largest specialist funds investing in the fast-growing sector of biotechnology. It is managed by Bellevue Asset Management, a healthcare investment manager headquartered in Switzerland, and has an executive board of industry experts who oversee major



investment decisions. BION has a strong focus on innovation and primarily aims to achieve capital growth for its investors, with a total return target of c 15% pa. Although returns can be volatile, as biotech companies' share prices can move significantly following positive or negative clinical developments, the fund's long-term track record vindicates its approach, with sector-beating NAV total returns. BION is incorporated and listed in Switzerland and has listings on German and Italian exchanges. The fund measures its performance against the Nasdaq Biotechnology Index (in Swiss franc terms), although its concentrated portfolio (c 30–35 stocks, with an official range of 20–35) and greater focus on mid-cap companies means its performance is likely to differ significantly from that of the benchmark. The portfolio blends earlier-stage biotech companies with those that already have products on the market and are profitable. BION's managers have scope to use gearing to enhance returns.

Capital structure

BION is a Switzerland-incorporated, closed-end investment company with one class of share. Its primary Swiss franc-denominated stock market listing is on the SIX Swiss Exchange, and it also has euro-denominated listings in Germany and Italy.

Since September 2018 it has been a constituent of the SMIM Index in Switzerland, made up of the 50 largest and most liquid companies after the 20 blue-chip constituents of the Swiss Market Index (SMI). There are currently 55.4m shares in issue.

Following the expiry of its previous three-year share buyback authority (which was not used), BION has authority to repurchase up to 10% of its shares (5,540,000 shares) over a period of 36 months from April 2022. Until 31 March 2024, no shares had been repurchased under this share buyback programme.

The shareholder base is broadly diversified with few significant holders. Trading liquidity is reasonably consistent, with an average daily traded volume (based on the Switzerland listing) of CHF 3.55m over the past 12 months (Exhibit 5).

The board

BION's board members are all renowned and highly experienced practitioners within the biotech sector. At the AGM held on 21 March 2024, Dr Thomas von Planta, former member of the board of directors, was elected as the new chairman of the board, succeeding Dr Erich Hunziker, who did not stand for re-election. In addition, Camilla Soenderby was elected as a new director of the board. Current members of the board Dr Clive Meanwell, Laura Hamill, Dr Pearl Huang and Professor Mads Krogsgaard Thomsen were re-elected for a further one-year term.

For more Edison research on the life sciences sector, please see our <u>Outlook for 2024: Life</u> sciences – Where has the conviction gone?

BB Biotech | 20 May 2024



General disclaimer and copyright

This report has been commissioned by BB Biotech and prepared and issued by Edison, in consideration of a fee payable by BB Biotech. Edison Investment Research standard fees are £60,000 pa for the production and broad dissemination of a detailed note (Outlook) following by regular (typically quarterly) update notes. Fees are paid upfront in cash without recourse. Edison may seek additional fees for the provision of roadshows and related IR services for the client but does not get remunerated for any investment banking services. We never take payment in stock, options or warrants for any of our services.

Accuracy of content: All information used in the publication of this report has been compiled from publicly available sources that are believed to be reliable, however we do not guarantee the accuracy or completeness of this report and have not sought for this information to be independently verified. Opinions contained in this report represent those of the research department of Edison at the time of publication. Forward-looking information or statements in this report contain information that is based on assumptions, forecasts of future results, estimates of amounts not yet determinable, and therefore involve known and unknown risks, uncertainties and other factors which may cause the actual results, performance or achievements of their subject matter to be materially different from current expectations.

Exclusion of Liability: To the fullest extent allowed by law, Edison shall not be liable for any direct, indirect or consequential losses, loss of profits, damages, costs or expenses incurred or suffered by you arising out or in connection with the access to, use of or reliance on any information contained on this note.

No personalised advice: The information that we provide should not be construed in any manner whatsoever as, personalised advice. Also, the information provided by us should not be construed by any subscriber or prospective subscriber as Edison's solicitation to effect, or attempt to effect, any transaction in a security. The securities described in the report may not be eligible for sale in all jurisdictions or to certain categories of investors.

Investment in securities mentioned: Edison has a restrictive policy relating to personal dealing and conflicts of interest. Edison Group does not conduct any investment business and, accordingly, does not itself hold any positions in the securities mentioned in this report. However, the respective directors, officers, employees and contractors of Edison may have a position in any or related securities mentioned in this report, subject to Edison's policies on personal dealing and conflicts of interest.

Copyright: Copyright 2024 Edison Investment Research Limited (Edison)

Australia

Edison Investment Research Pty Ltd (Edison AU) is the Australian subsidiary of Edison. Edison AU is a Corporate Authorised Representative (1252501) of Crown Wealth Group Pty Ltd who holds an Australian Financial Services Licence (Number: 494274). This research is issued in Australia by Edison AU and any access to it, is intended only for "wholesale clients" within the meaning of the Corporations Act 2001 of Australia. Any advice given by Edison AU is general advice only and does not take into account your personal circumstances, needs or objectives. You should, before acting on this advice, consider the appropriateness of the advice, having regard to your objectives, financial situation and needs. If our advice relates to the acquisition, or possible acquisition, of a particular financial product you should read any relevant Product Disclosure Statement or like instrument.

New Zealand

The research in this document is intended for New Zealand resident professional financial advisers or brokers (for use in their roles as financial advisers or brokers) and habitual investors who are "wholesale clients" for the purpose of the Financial Advisers Act 2008 (FAA) (as described in sections 5(c) (1)(a), (b) and (c) of the FAA). This is not a solicitation or inducement to buy, sell, subscribe, or underwrite any securities mentioned or in the topic of this document. For the purpose of the FAA, the content of this report is of a general nature, is intended as a source of general information only and is not intended to constitute a recommendation or opinion in relation to acquiring or disposing (including refraining from acquiring or disposing) of securities. The distribution of this document is not a "personalised service" and, to the extent that it contains any financial advice, is intended only as a "class service" provided by Edison within the meaning of the FAA (i.e. without taking into account the particular financial situation or goals of any person). As such, it should not be relied upon in making an investment decision.

United Kingdom

This document is prepared and provided by Edison for information purposes only and should not be construed as an offer or solicitation for investment in any securities mentioned or in the topic of this document. A marketing communication under FCA Rules, this document has not been prepared in accordance with the legal requirements designed to promote the independence of investment research and is not subject to any prohibition on dealing ahead of the dissemination of investment research.

This Communication is being distributed in the United Kingdom and is directed only at (i) persons having professional experience in matters relating to investments, i.e. investment professionals within the meaning of Article 19(5) of the Financial Services and Markets Act 2000 (Financial Promotion) Order 2005, as amended (the "FPO") (ii) high net-worth companies, unincorporated associations or other bodies within the meaning of Article 49 of the FPO and (iii) persons to whom it is otherwise lawful to distribute it. The investment or investment activity to which this document relates is available only to such persons. It is not intended that this document distributed or passed on, directly or indirectly, to any other class of persons and in any event and under no circumstances should persons of any other description rely on or act upon the contents of this document.

This Communication is being supplied to you solely for your information and may not be reproduced by, further distributed to or published in whole or in part by, any other person

United States

Edison relies upon the "publishers' exclusion" from the definition of investment adviser under Section 202(a)(11) of the Investment Advisers Act of 1940 and corresponding state securities laws. This report is a bona fide publication of general and regular circulation offering impersonal investment-related advice, not tailored to a specific investment portfolio or the needs of current and/or prospective subscribers. As such, Edison does not offer or provide personal advice and the research provided is for informational purposes only. No mention of a particular security in this report constitutes a recommendation to buy, sell or hold that or any security, or that any particular security, portfolio of securities, transaction or investment strategy is suitable for any specific person.